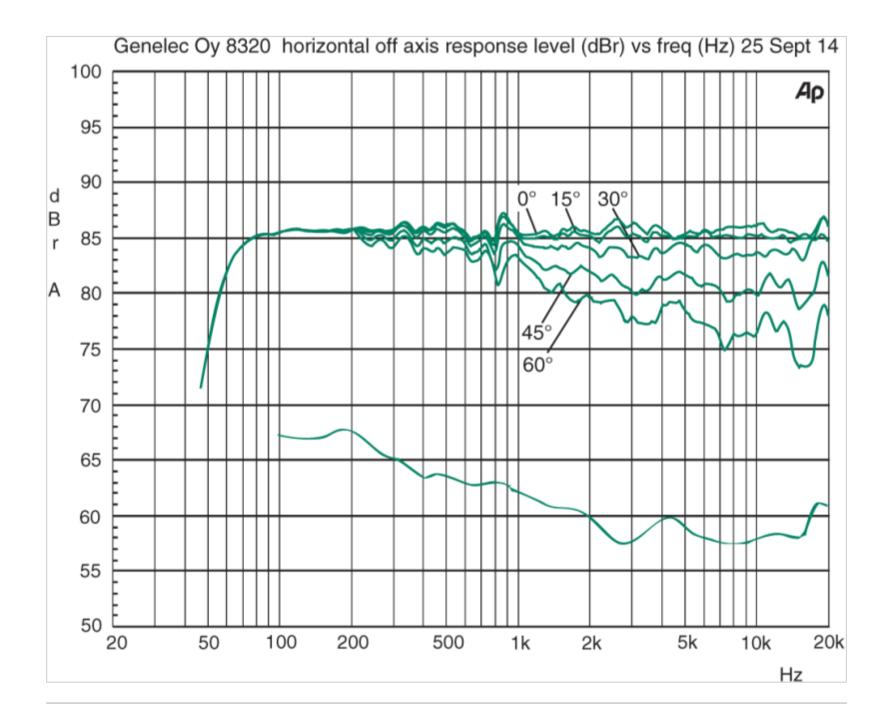
Frequency Response

66 Hz - 20 kHz (± 1.5 dB)

Low cutoff -6dB 55 Hz

High cutoff -6dB 23 kHz



SPL

Peak SPL ≥107 dB

Maximum peak acoustic output per pair, at 1 m distance with music material.

Short term max SPL ≥100 dB

Maximum short term sine wave acoustic output on axis in half space, averaged from 100 Hz to 3 kHz.

Long term max SPL ≥94 dB

Maximum long term RMS acoustic output in same conditions with IEC weighted noise (limited by driver unit protection circuit).

Self-generated noise

~ · · · ·

8320 SAM[™] Studio Monitor


Support

Frequency Response

66 Hz - 20 kHz (± 1.5 dB)

Low cutoff -6dB 55 Hz

High cutoff -6dB 23 kHz



SPL

Peak SPL ≥107 dB

Maximum peak acoustic output per pair, at 1 m distance with music material.

Short term max SPL ≥100 dB

Maximum short term sine wave acoustic output on axis in half space, averaged from 100 Hz to 3 kHz.

Long term max SPL ≥94 dB

Maximum long term RMS acoustic output in same conditions with IEC weighted noise (limited by driver unit protection circuit).

Self-generated noise

~ · · · ·


8320 SAM[™] Studio Monitor

Frequency Response

66 Hz - 20 kHz (± 1.5 dB)

Low cutoff -6dB 55 Hz

High cutoff -6dB 23 kHz



SPL

Peak SPL ≥107 dB

Maximum peak acoustic output per pair, at 1 m distance with music material.

Short term max SPL ≥100 dB

Maximum short term sine wave acoustic output on axis in half space, averaged from 100 Hz to 3 kHz.

Long term max SPL ≥94 dB

Maximum long term RMS acoustic output in same conditions with IEC weighted noise (limited by driver unit protection circuit).

Self-generated noise

~ · · · ·


8320 SAM[™] Studio Monitor

Frequency Response

66 Hz - 20 kHz (± 1.5 dB)

Low cutoff -6dB 55 Hz

High cutoff -6dB 23 kHz



SPL

Peak SPL ≥107 dB

Maximum peak acoustic output per pair, at 1 m distance with music material.

Short term max SPL ≥100 dB

Maximum short term sine wave acoustic output on axis in half space, averaged from 100 Hz to 3 kHz.

Long term max SPL ≥94 dB

Maximum long term RMS acoustic output in same conditions with IEC weighted noise (limited by driver unit protection circuit).

Self-generated noise

~ · · · ·


8320 SAM[™] Studio Monitor

Frequency Response

66 Hz - 20 kHz (± 1.5 dB)

Low cutoff -6dB 55 Hz

High cutoff -6dB 23 kHz



SPL

Peak SPL ≥107 dB

Maximum peak acoustic output per pair, at 1 m distance with music material.

Short term max SPL ≥100 dB

Maximum short term sine wave acoustic output on axis in half space, averaged from 100 Hz to 3 kHz.

Long term max SPL ≥94 dB

Maximum long term RMS acoustic output in same conditions with IEC weighted noise (limited by driver unit protection circuit).

Self-generated noise

~ · · · ·


8320 SAM[™] Studio Monitor

Frequency Response

66 Hz - 20 kHz (± 1.5 dB)

Low cutoff -6dB 55 Hz

High cutoff -6dB 23 kHz



SPL

Peak SPL ≥107 dB

Maximum peak acoustic output per pair, at 1 m distance with music material.

Short term max SPL ≥100 dB

Maximum short term sine wave acoustic output on axis in half space, averaged from 100 Hz to 3 kHz.

Long term max SPL ≥94 dB

Maximum long term RMS acoustic output in same conditions with IEC weighted noise (limited by driver unit protection circuit).

Self-generated noise

~ · · · ·


8320 SAM[™] Studio Monitor

Frequency Response

66 Hz - 20 kHz (± 1.5 dB)

Low cutoff -6dB 55 Hz

High cutoff -6dB 23 kHz



SPL

Peak SPL ≥107 dB

Maximum peak acoustic output per pair, at 1 m distance with music material.

Short term max SPL ≥100 dB

Maximum short term sine wave acoustic output on axis in half space, averaged from 100 Hz to 3 kHz.

Long term max SPL ≥94 dB

Maximum long term RMS acoustic output in same conditions with IEC weighted noise (limited by driver unit protection circuit).

Self-generated noise

... . . .